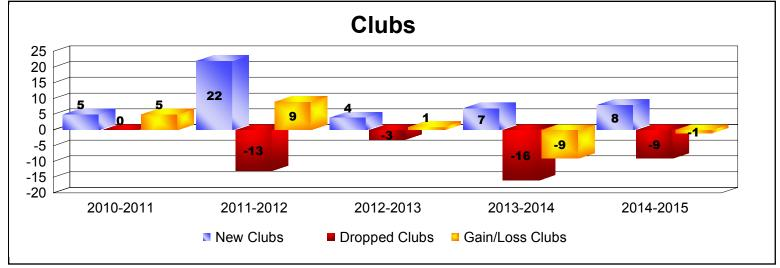
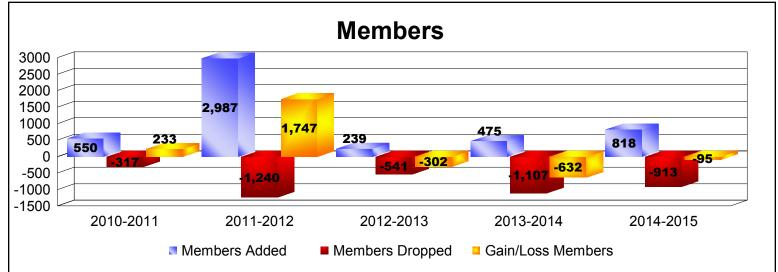
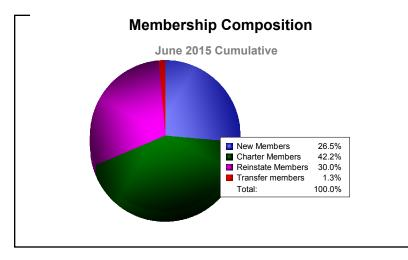
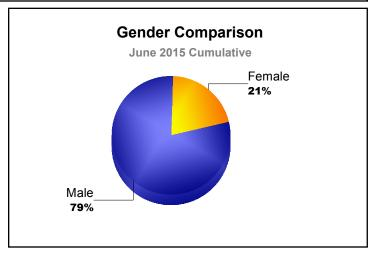
District 315A2 As of June 2015 Cumulative

Year	New Clubs	Dropped Clubs	Gain/ Loss Clubs	New Members	Charter Members	Reinstate Members	Transfer Members	Total Member Added	Total Members Dropped	Gain/ Loss Members
2010-2011	5	0	5	255	139	105	51	550	-317	233
2011-2012	22	-13	9	1454	462	195	876	2987	-1240	1747
2012-2013	4	-3	1	120	102	10	7	239	-541	-302
2013-2014	7	-16	-9	233	182	56	4	475	-1107	-632
2014-2015	8	-9	-1	217	345	245	11	818	-913	-95
Average	9	-8	1	456	246	122	190	1014	-824	190









MBR0065 Page 1 of 1 7/23/2015 9:09:35AM